

Mike's Sewing Machine Repairs October and November Class List

193 Morayfield Rd Morayfield . mikessewingmachinerepairs.com . 0417 649 685 Please book for all classes - online or give us a call

We've Added QR Codes! To scan these simply hold your phone camera over the code!





Or Click

HERE

Voodoo Rabbit Pop Up Shop!

Join us for our awesome Voodoo Rabbit Pop Up Shop and fill your need for fabulous patchwork fabric and gorgeous handbag hardware! Bookings are essential - book online with a \$10 deposit that you can claim back on the day – last year's was fully booked so grab your spot early to avoid being devastated. To be Covid-safe, we are offering 5 shopping windows with a maximum of 10 people per window

Sunday 14th Nov: 10 to 10.30; 10.45 to 11.15; 11.30 to Noon; 12.30 to 1; 1.15 to 1.45



Private Computer Lessons

Learn anything you want about your laptop in a private lesson with Penny. With lots of experience teaching computer lessons to all ages, classes are paced to suit your comfort level and learning speed. Class can include Googling, Facebook, Emails, File Management, Embroidery Design Downloads, Unzipping...HEAPS! **Book a time with Penny**

\$45 for 1 hour lesson – you'll need a laptop



Embroidery Software

Get to know that embroidery software that is just sitting on your laptop. Penny can teach most makes of software, but specialises in Embird, and 6D, PremierPLUS and mySewnet: including digitizing Regular repeat bookings are available for ongoing classes so you can slowly develop your skills.

Book a time with Penny

\$45 for 1 hour lesson - you'll need a laptop





Private Sewing Machine Lessons

Learn your sewing machine, overlocker, or embroidery machine.

Or Click HERE

Book a time with Penny \$45 for 1 hour



\$5 Fridays: Social Sewing

Work on your own project no tutor for this class but Penny is always nearby.

Every Friday 9.30am to 12.30pm Just \$5!



Or Click

HERE

Keep On Sewing with Trish

Work on your own dressmaking projects.

1st & 3rd Wednesdays 7pm to 9pm

Or Click HERE



\$30 per class



Cricut Beginner's Class

Unpack your Cricut and fall in love with it in these easypaced classes.

4th Wednesdays 9.30 to 11.30am

Or Click HERE

\$45 Includes all materials













Or Click HERE





Private Scan N Cut Lessons

Learn how to use your ScanNCut, and CanvasWorkspace software Book a time with Penny \$45 for 1 hour



Piecing and then just hang out

2nd Tuesdays 7pm to 8.30pm \$25 first class then \$10 per



Learn crochet as a beginner or work on your own project - for Lefties too.

2nd & 4th Thursdays 7pm to 8.30pm

\$40 beginner with kit or \$20

Bit of Hand Quilting

Learn patchwork and quilting basics including binding and hand quilting.

Tuesday 19th Oct 1 to 3pm \$45 Includes all materials









Surprise Embroidery

Have some fun learning new machine embroidery skills.

Wed 20th Oct 10 to 11.30am & Thurs 4th Nov 1 to 12.30pm

\$45 Includes all materials



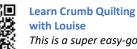
Romantic Denim Clutch with Louise

Learn scrap piecing and make a unique denim zipper clutch. Fri 22nd Oct 9am to Noon or Sat 6th Nov 9am to Noon \$45 Includes all materials



and make a cute little pin cushion. Tuesday 26th Oct 12.30pm

to 2.30pm \$50 Includes all materials



This is a super easy-going quilting technique for all skill levels.

Thurs 4th Nov 10 to 11.30am \$45 Includes all materials



We'll pop a movie on, serve some snacks and make this little clutch.

Saturday 6th Nov 7pm to

\$60 Includes all materials



HERE

Or Click

<u>HERE</u>

Or Click

HERE

Or Click

HERE

Learn to sew with foam interfacing to make this case. Thursday 11th Nov 10am to

1pm

\$40 Includes pattern

Bound Zipper Purse

Want to learn quilt binding? How about how to use a fancv zip?

Friday 12th Nov 10am to Noon

\$50 Includes all materials

Easy Peasy Quilt-as-You-Go Build a huge quilt or a little

table runner with this

technique. Tuesday 16th Nov 9.30am to 12.30pm

\$60 Includes all materials

Bobbin Box with Cheryl

Learn lots of techniques and organise your bobbins.

Wed 17th Nov 9.30am to 1.30pm

Or Click \$55 Includes pattern and HERE hardware

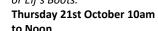




Or Click

HERE

or Elf's Boots.



machine embroidery Witch's

Decorate with these cute

\$30 Plus design and materials

Scary Kitty Coaster

Boots in the Hoop

Learn In-the-Hoop machine embroidery with this cute

Friday 22nd Oct 1 to 2.30pm \$40 Includes all materials



Or Click

HERE

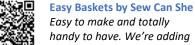
Or Click **HERE**

Bonnie Wallet with Cheryl

This is one of Heidi Ho's most popular patterns. Make your own purse.

Wednesday 3rd Nov 9.30 to 1.30pm

\$50 Includes pattern







Or Click **HERE**

All on the Overlocker Skirt Grow your overlocker skills

and learn how to sew a simple skirt.

Wed 10th Nov 9.30 to 11am \$45 Includes all materials



Or Click **HERE**

Learn How to In-the-Hoop

Make this Sweet Pea FREE Sweet Pea design with a zip! Thurs 11th Nov 2pm to 3.30pm

\$45 Includes all materials



Or Click

HERE

Bits-n-Pieces Leaf Mat

Relax and have some unstructured fun sewing with selvaaes.

Friday 12th Nov 1pm to 3pm \$45 Includes all materials



Or Click

HERE

HERE

Little Reusable Vegie Bags

Stop feeling guilty about using plastic bags vegie shopping. Tuesday 16th Nov 2 to 3.30pm

\$45 Includes all materials



Japanese Knot Wrist Bag

Be impressed by this clever technique and the handy wrist bag.

Thursday 18th Nov 12.30 to 2pm \$45 Includes all materials







Or Click HERE

Get Started with Leather A no-sew leather craft class teaching you the basics.

Saturday 20th Nov 9.30 to 10.30 am \$30 Includes all materials





Learn how to put in a zip and build your sewing confidence. Tuesday Night 23rd Nov 7 to

Or Click **HERE**

\$45 Includes all materials



Huge In-the-Hoop Christmas Tree

More than in-the-hoop machine embroidery! Make this BIG tree.

Fri 26th Nov 10am to 1pm \$50 Plus design & materials



Or Click

HERE

Overlocker Boss: Make a Tee Build your confidence on your overlocker and learn to make stretch t-shirt.

Tuesday 30th Nov 12.30 to Or Click **HERE** \$35 Plus a couple of old tees









Or Click

HERE

Or Click

Or Click

HERE

Or Click **HERE**



A cute little beginner's bag project fun for all skill levels. Tuesday 23rd Nov 12.30am to 3.30pm

HERE \$45 Includes pattern

Scrap Happy Coasters with Louise

Learn this fun, unstructured and adaptable technique. Thursday 25th Nov 10am to Noon

\$45 Includes all materials

Learn Leather! Clutch with

Get your big sewing machine working with this fab leather and fabric sewing project.

Sat 27th Nov 9am to Noon \$98 Includes all materials

Beginner's Bargello Quilt Top Learn Bargello and make a quilt top, including beginners. Thursday 2nd Dec 10am to 2pm

\$120 Includes quilt top materials 3 colour choices.



Hire Our Classroom

Have a few friends who all love to sew together? You can hire our classroom for \$15 an hour on week-days, \$20 an hour on weekevenings, and \$35 an hour on Sundays. These rates are for the space, not per person, and our room can seat 5 people with Covid-friendly social distancing. The space is un-tutored but Penny will be in the store so you can shout for help if you need it.

Contact Penny to book: 0417 649 685 From \$15 an hour for the space

Got a Craft You'd Like to Teach

We welcome and encourage guest tutors and will even help you get comfortable with the teaching. If you'd like to use our classroom to teach a craft or sewing class, we'll promote your class in our class list and on our Facebook page, and Penny will be nearby to support you. New teachers with big ideas welcome! Classes people are asking about...

Scrapbooking, Knitting, Macrame, Silhouette, Drawing, Quilling, Hand Embroidery, Cross Stitch, Beading Contact Penny for a Chat: 0417 649 685

\$10 per hour for the space - you can charge your students your own fees







Or Click **HERE**

We'd Love It If You Liked Us **On Facebook**

Penny does lots of live videos and dems on Facebook and we'd love it if you tuned in! Look us up: Mikes Sewing **Machine Repairs**





Free Fitted Mask Pattern

We love our Foldable Fitted Mask Pattern, and have included it with this class list so you can whip one up for yourself or make some up for your friends and family. Print Page 4 of this class list, at DO NOT SCALE or SCALE 100% to get the right size, and then visit our website for video instructions on how to make it. Use the QR CODE or Click HERE to get there.



